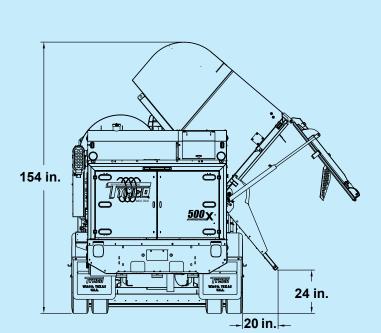
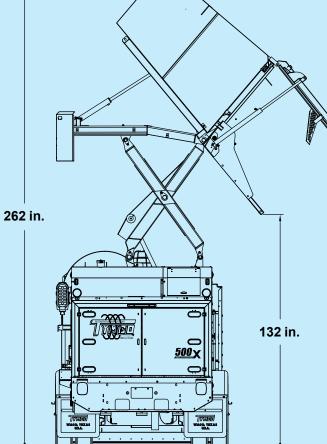
Sweeping Performance and Applications

- True Regenerative Air Performance
- High Side-Dump Flexibility from 2 ft. to 11 ft.
 - Dump on the Ground
 - Dump in a Container
 - Dump in a Dump Truck
- Increase Efficiency by Dumping Closer to the Job
 - Stage containers
 - Dispatch dump trucks
- Municipal, Construction and Highway Sweeping







Highest Dump Position









A Service School attendee receives her TYMCO Certificate of Completion.

Highlights of the TYMCO Service School

- The Regenerative Air System
- Servicing the Blower, Dust Separator and Pick-up Head
- Hydraulic, Electrical and Water System Review
- Manufacturing Facility Tour
- Rebuild and Repair Small Parts and Components
- Using the BlueLogic® Control System

Daily Ground Transportation to and from the Hotel

Certificates of Completion Awarded to Attendees

- Lunch is Provided
- Register to Attend on TYMCO.COM

30 Schools Scheduled per Year

Convenient Dealer Service CentersIn over 50 U.S. and international locations, you receive on-the-spot parts and service from TYMCO's network of dealers.

ICO Builds a Model to Fit your Cleaning Needs





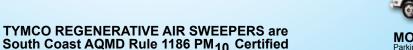


MODEL 600° COMDEX°

















BlueLogic® Control System


The BlueLogic* Control System is the TYMCO multiplex electronics platform that delivers reduced wiring and advanced diagnostics.



In-cab controls are center mounted and illuminated for ease of operation from either driving position. Switches integrate multi-color LEDs giving operators instant feedback on sweeper functions.



The high resolution color touchscreen display delivers **on-board diagnostics** for the TYMCO BlueLogic* Control System and the auxiliary engine's ECU (Engine Control Unit). Service reminders are displayed for the auxiliary engine and hydraulic system fluids and filters



The optional in-cab, operator controlled **Pick-Up Head Front Curtain Lifter** raises the front curtain allowing large amounts of lighter materials, such as leaves, to easily pass beneath the pick-up head.

Tymeo Regenerative Air Cleans Deeper



The patented TYMCO Tilt-N-Seal*
Blower System utilizes an adjustable spring balance design, which ensures long seal life between the hopper and blower housing. The hydraulically driven blower does not operate during the dump cycle and is accessible without having to remove the blower housing.

The TYMCO patented dual 43-inch vertical digger

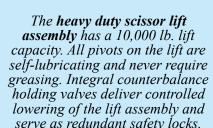
Gutter Brooms are both variable speed and tilting.

The brooms are illuminated for night sweeping.

The large 5.7 cubic yard hopper offers a variable dump height from 2 feet to 11 feet (24 inches to 132 inches), which allows for dumping into various size and type containers.

The Broom Assist Pick-up Head (BAH) provides an on-demand broom for

applications where a center broom may be desired. In-cab controls allow for broom assisted sweeping only when needed, reducing broom wear.



250 gallons of water available for dust control around the gutter brooms and inside the hopper. The Dust Control

System turns off while the

blower is off, conserving water.



The heavy duty hopper, screens and high capacity dust separator are constructed of high chromium, low carbon, non-magnetic stainless steel. The hopper is designed with integral openings for cleaning above the screens without the use of drop down screens or access panels. The large hopper door allows easy dumping and is hydraulically and mechanically locked for both an air and water tight seal.

The **hopper drain system** allows for draining water picked up while sweeping.

The **Sweeper Deluge Option** allows for the attachment of a high volume hose to aid in cleaning both the hopper and pick-up head.



The powerful, fuel efficient 115 HP diesel auxiliary engine meets Final Tier 4 (FT4) US EPA emissions standards. The engine is easily accessible at the rear of the sweeper with ground level access. Optional Compressed Natural Gas (CNG) auxiliary engine also available.

5.6 cubic foot **steel storage box** with lockable door.

Dual stabilizers automatically deploy before the dump cycle begins, delivering unit stability throughout the dumping process.



The large stainless steel dump chute projects debris into the middle of the container without the need of a side shift. The dump chute is separate from the hopper door which minimizes potential damage to the door and ensures a good seal. The chute is designed to float 45 degrees upward, preventing major damage should it come in contact with the debris container. In addition, the Model 500x fast dumping cycle contributes to high productivity.

Additional Sweeper Options

- AOD (Air Operated Diaphragm) Water Pump and Wash Down System
- Hi / Low Pressure Washdown System
- Pick-Up Head Front Curtain Lifter
- n Additional Camera Views (Rear Standard)

Special options are available for your individual requirements. Contact your local dealer or T Chassis Options and Features

- Cabover Available with Dual Steering, Dual Tilt and Dual Instrumentation.
 Some models also available with Right Only Steering.
- Conventional Cab Available with Dual Steering, Dual Tilt and Dual Instrumentation.
- Dual Adjustable High Back Air Suspension Seats
- Heated Power Mirrors



ational® Conventional Cab Chassis



eightliner® Conventional Cab Chassis



Freightliner® Conventional Cab Chassis CNG (Compressed Natural Gas Powered)



Peterbilt® Cabover Chassis